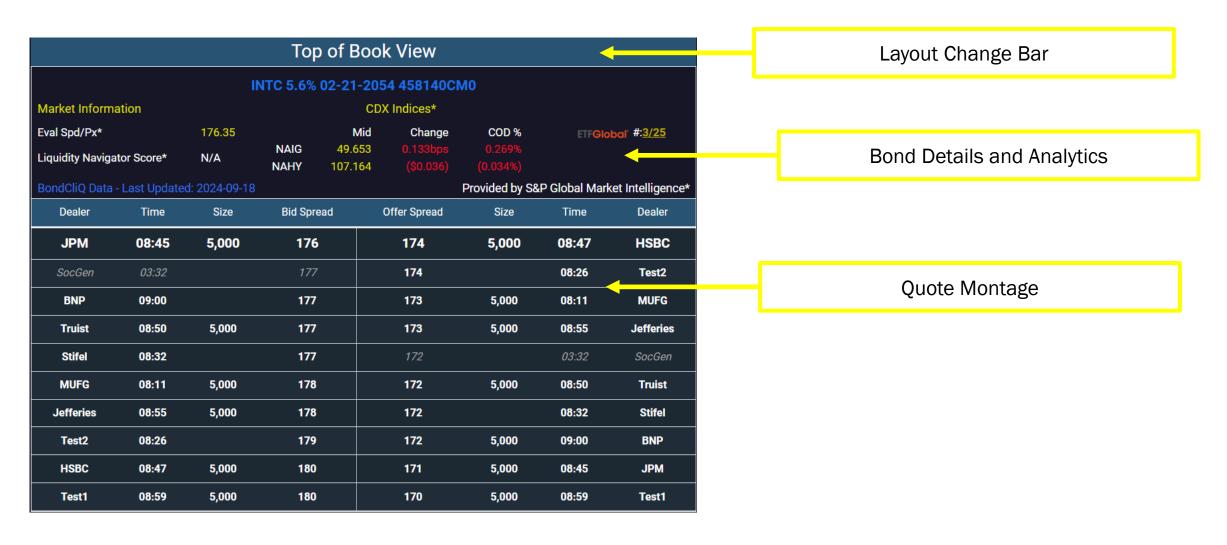


# **LinQ Components**

LinQ - A browser-based window that presents real-time, institutional corporate bond prices with key analytics



## Montage Rules

| Dealer    | Time  | Size  | Bid Spread | Offer Spread | Size  | Time  | Dealer    |
|-----------|-------|-------|------------|--------------|-------|-------|-----------|
| JPM       | 08:45 | 5,000 | 176        | 174          | 5,000 | 08:47 | HSBC      |
| SocGen    | 03:32 |       | 177        | 174          |       | 08:26 | Test2     |
| BNP       | 09:00 |       | 177        | 173          | 5,000 | 08:11 | MUFG      |
| Truist    | 08:50 | 5,000 | 177        | 173          | 5,000 | 08:55 | Jefferies |
| Stifel    | 08:32 |       | 177        | 172          |       | 03:32 | SocGen    |
| MUFG      | 08:11 | 5,000 | 178        | 172          | 5,000 | 08:50 | Truist    |
| Jefferies | 08:55 | 5,000 | 178        | 172          |       | 08:32 | Stifel    |
| Test2     | 08:26 |       | 179        | 172          | 5,000 | 09:00 | BNP       |
| HSBC      | 08:47 | 5,000 | 180        | 171          | 5,000 | 08:45 | JPM       |
| Test1     | 08:59 | 5,000 | 180        | 170          | 5,000 | 08:59 | Test1     |

- Bids on the left / offers on the right
- Markets are organized by best bid / best offer priority (unless the view is Latest Quote)
- Markets are attributed with size details
- Sizes are in '000s
- Size column is blank if no size displayed

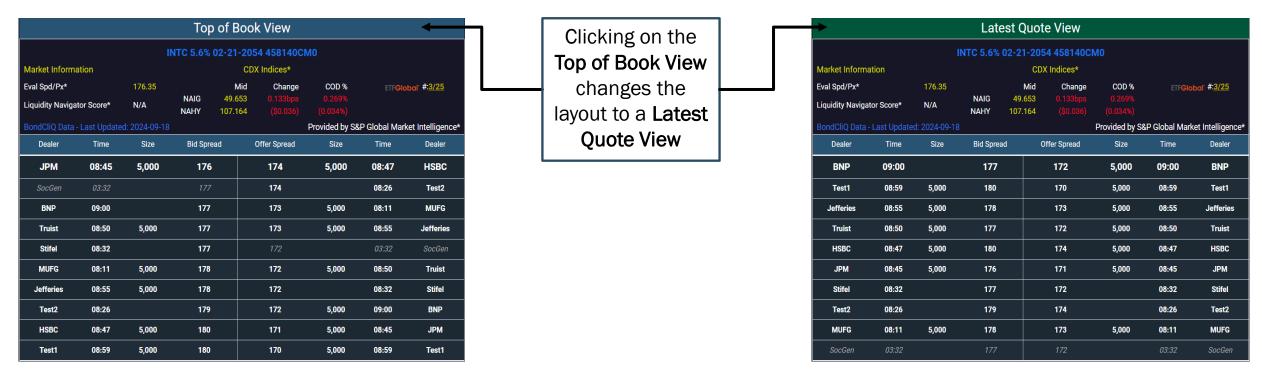
#### Display Rules:

Markets that have been updated in the last 3 hours are BOLD and WHITE

Markets that have not updated in the last 3 hours are considered "stale" so they are ITALICIZED and GREY

### **Layout Change**

#### Switching views

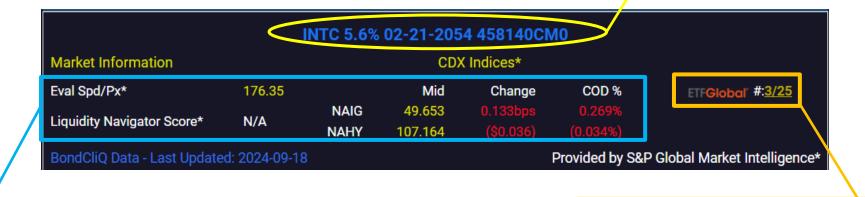


Simply click on the Latest Quote View to return LinQ back to a Top of Book Layout

### **Bond Details and Analytics**

Each bond is enriched with the following information:

Security details in Issuer / Coupon / Maturity / CUSIP format



Intra-day evaluated pricing data, liquidity score and CDX pricing data from S&P Global (access is license dependent)

ETF constituent details from ETFGlobal – Ratio show how many of the top 25 ETFs hold this bond

S&P Global evaluated pricing and CDX pricing updates throughout the day